


# RUSSIAN FINANCIAL SECTOR INVESTOR PRESENTATION



February 2021



# CONTENTS

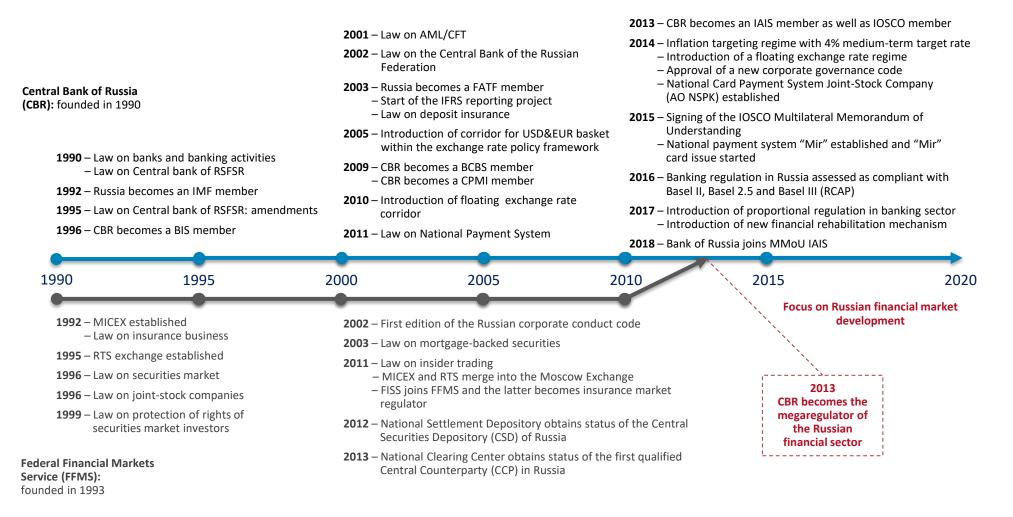




# BANK OF RUSSIA: OVERVIEW

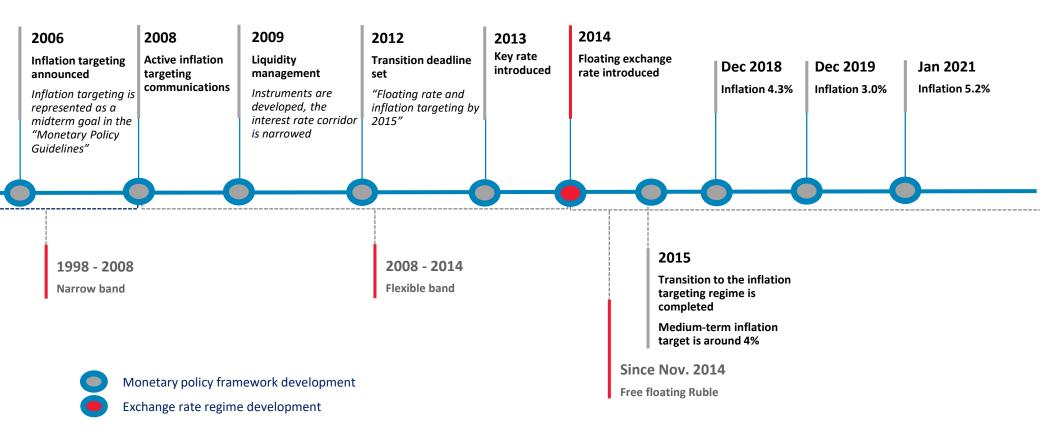


# **EVOLUTION (1)**





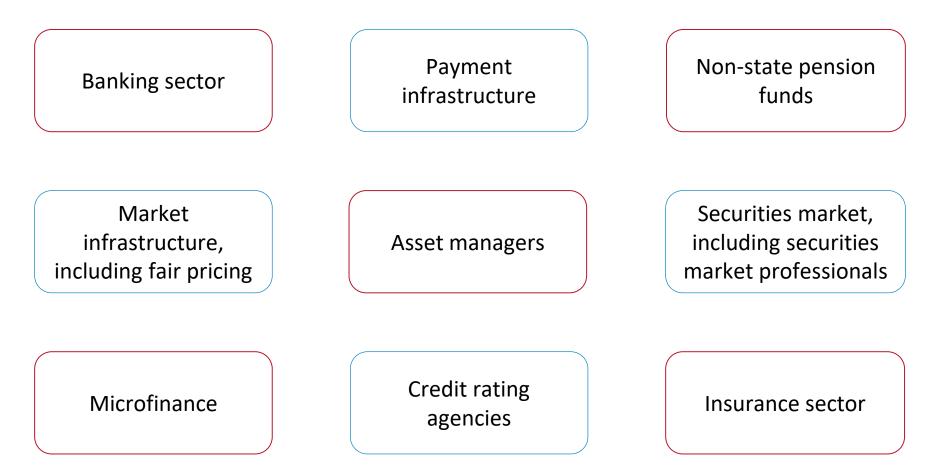
## EVOLUTION (2) Monetary policy framework development

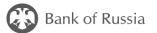




## **EVOLUTION (3)**

Bank of Russia supervises the following key segments





## REFORMS

Promoting price and financial stability, fair competition, cutting edge technologies and best practices



### **Monetary policy**

Inflation targeting regime adopted with a 4% mediumterm target rate pursued using conventional monetary policy instruments

### Banking regulation and supervision

- Banking sector rehabilitation in progress, new bank resolution mechanism introduced
- Proportional regulation introduced and an advanced IRB approach for the largest banks gradually phased in
- Banking regulation compliant with the Basel II, Basel 2.5 and Basel III standards, maintaining AML/CFT supervision of credit and non-credit financial institutions (according to the Regulatory Consistency Assessment Program (RCAP) 2016)
- New macroprudential regulation mechanism in force – add-ons to risk ratios are introduced and set by the Bank of Russia Board of Directors
- Introduction of PTI ratio for macroprudential regulation purposes starting October 1, 2019
- Setting up a national rating industry only credit ratings of Russian national agencies may be used for regulatory purposes



#### Market infrastructure

- Benefits from infrastructure put in place, tax and regulatory reforms (T+2, CSD and access of ICSDs, up-todate CCP, Individual Investment Accounts)
- Marketplace project infrastructure personal finance platform 'Finuslugi' launched in October 2020

#### **Corporate governance**

JS companies segregation into public and non-public, corporate actions reform, new corporate governance code adopted in 2014, listing rules based on the new corporate governance code, listing committees established

### **Payment infrastructure**

- Russian payment system infrastructure developed and currently in use by all leading international payment systems
- Payment infrastructure monitoring and supervision
- System for transfer of financial messages (SPFS) has been developed
- The Faster Payments System launched in January 2019

### **Pension system**

- Guarantee fund mechanism introduced
- Investment horizon for non-state pension funds extended to 5 years
- Introduction of new voluntary personal pension plan (simple and standard) is being discussed





### **COMPLIANCE WITH INTERNATIONAL STANDARDS** Russia complies with or implements key international standards and best practices



Russia's Anti-Money Laundering system is compliant with FATF Recommendations



Banking regulation is compliant with Basel II, 2.5 and Basel III (RCAP 2016)



**High FSAP grades** in all surveyed segments, including securities market, insurance and payment infrastructure



Bank for International Settlements, IAIS and IOSCO Principles for financial market infrastructures (PFMI) are being implemented

Upon monitoring the implementation of the **PFMI**, the CPMI gave Russia the highest-possible **'4' rating** 

The BoR payment system fully complies with the PFMI.



National Settlement Depository is **eligible for custody arrangements under Rule 17f-7** of the US Investment Company Act of 1940



Insurance sector has **started implementing Solvency II** European principles



Russia advanced to **#28** in global **DOING BUSINESS-2020** rankings from 31<sup>st</sup> in the 2019 report (#35 in 2018, #40 in 2017)



Russia is a party to the Articles of Agreement of the IMF and **upholds free movement of capital** 



# INTERNATIONAL COOPERATION

Bank of Russia cooperates with international financial institutions, regulators and associations

### **Multilateral cooperation**





## **NEWSLETTER (1)** Key news from the Russian financial market

February 2021	<ul> <li>17 February 2021: The changes proposed to the Bank of Russia Regulation No. 199-I will enable a wider use of government guarantees of the Russian Federation to reduce credit exposure in <u>calculating required ratios</u> in the case of ruble claims secured by ruble-denominated government guarantees.</li> <li>3 February 2021: Credit institutions will be allowed to measure operational risk for calculating their capital adequacy ratios in compliance with Basel III. The new standardised approach involves the usage of a loss threshold. According to banks, this will enable them to save a part of capital allocated to cover operational risk. Banks with a universal license shall comply with the new rules beginning on 1 January 2023. Banks with a basic license and non-bank credit institutions will be allowed to choose at their own discretion whether to apply the existing rules or switch to the new regulation for calculating their ratios.</li> <li>3 February 2021: the Ministry of Finance announced FX purchases in the amount of Rub 2.4 bn per day from February 5 to March 4. Regular FX purchases on the market will total Rub 45.6 bn.</li> <li>1 February 2021: the Bank of Russia published its 2021-22 Road map for the Development of Financing for Small and Midsize Enterprises (SMEs). The SME financing road map includes measures to improve banks' procedures for assessing SME borrowers, standardize processes for issuing bank guarantees for SMEs, streamline SMEs' access to subsidised lending and improve SMEs' financial literacy.</li> </ul>
January 2021	<ul> <li>25 January 2021: The Bank of Russia proposes that a court become empowered to assess whether the buyout terms and prices of minority shareholdings are fair when the majority shareholder obtains a controlling stake in a public company. The regulator's initiatives are outlined in the consultation paper <u>'Overhauling approaches to compulsory acquisition of minority shareholdings in public joint-stock companies'</u>.</li> <li>20 January 2021: The Bank of Russia has laid out key objectives in refining debt-to-income (DTI) ratio calculation for 2021-2022. There are plans to develop and propose legislation to make lenders legally obliged to calculate the DTI ratio. In addition, the roadmap provides for the potential introduction of a new macroprudential toolset to ensure quantitative restrictions are in place on the share of high-risk loans, in particular, unsecured consumer loans issued to high-DTI borrowers.</li> <li>13 January 2020: the Ministry of Finance announced FX purchases in the amount of RUB 7.1 bn (USD 96.39 mln) per day between January 15 and February 4. Regular FX purchases on the market will total RUB 106.3 bn.</li> </ul>
December 2020	<b>21 December 2020</b> : Under the Bank of Russia Regulation No. 730-P, effective from 2021, banks that have switched to the internal ratings-based approach (IRB approach) to calculating regulatory capital requirements are authorised to use their own credit risk assessment methodology and models in the creation of provisions.



# NEWSLETTER (2)

### Key news from the Russian financial market

October 2020	<b>15 October 2020:</b> Effective <b>from 1 April 2021,</b> under the Bank of Russia Regulation No. 729-P (a new version of Regulation No. 509-P) <b>banking groups</b> will be able to use <b>a new standardised approach to measuring credit risk for the calculation of capital adequacy ratios.</b> This will allow credit institutions that are parts of such groups to free capital, expanding their capabilities to lend to the real sector of the economy.
August 2020	<ul> <li>10 August 2020: The Bank of Russia reduced risk weight add-ons for unsecured consumer loans in rubles issued starting 1 September 2020. The changes will mostly apply to borrowers with lower levels of PTI.</li> <li>The Bank of Russia extended the following temporary regulatory forbearance measures until 31 December 2020:</li> <li>(i) Banks are allowed not to accrue loan loss provisions and not to calculate the borrower's PTI for retail borrowers whose financial situation has worsened following the pandemic, as well as for restructured loans (both under Federal Law No. 106-FZ and in-house programmes); (ii) Banks are allowed not to apply risk weight add-ons to retail loans if the borrowers have a confirmed COVID-19 case; (iii) Banks are allowed not to accrue loan loss provisions for SME loans restructured due to the coronavirus pandemic and to maintain the quality assessment as of 1 February 2020.</li> <li>Loan loss provisions should be created in full under restructured retail and SME loans until 1 July 2021.</li> <li>Banks are entitled to delay loan loss provisioning until 1 April 2021 for corporate loans restructured due to the coronavirus pandemic and to maintain the quality assessment as of 1 January 2020 if collateral is classified into I or II category.</li> <li>Until 2022 banks are allowed not to apply risk weight add-ons to FX loans issued to manufacturers of pharmaceuticals, medical products and equipment. Risk weights for investments in FX debt securities of such organisations are also set free from the add-ons made during the above-mentioned period.</li> </ul>
July 2020	<ul> <li>24 July 2020: The Bank of Russia approved a fast-track implementation of credit risk assessment approach under Basel III standard for mortgage loans. Risk weights are set in the range from 20% to 100% depending on the values of LTV and PTI ratios (earlier, risk ratios were set in the 35-100% range). Temporary regulatory easing:</li> <li>To stimulate the activity during the recovery period and afterwards the risk weight for investments in subordinated debt of non-financial organizations (including perpetual) will be reduced from 150% to 100% till mid-2025.</li> <li>To stimulate banks to settle problem loans of systemically important companies through a compensation or share pledge (a debt/equity swap) the Bank of Russia will lower the risk weight for investments in equity of systemically important companies received under the abovementioned arrangements from 150% to 100% till mid-2022.</li> </ul>



# NEWSLETTER (3)

### Key news from the Russian financial market

May 2020	<ul> <li>14 May 2020: The Bank of Russia launched long-term 1-month and 1-year ruble repo auctions.</li> <li>12 May 2020: The State Duma adopted a bill in the second reading to increase the maximum amount of insurance compensation for individuals' deposits in some cases to Rub 10 mln.</li> </ul>
April 2020	<ul> <li>6 April 2020: Fine-tuning repo auction in the amount of Rub 500 bln.</li> <li>3 April 2020: The Bank of Russia cancelled add-ons to risk weights for mortgage loans and loans for construction co-funding granted in rubles before 1 April 2020.</li> </ul>
March 2020	<ul> <li>20 March 2020: Temporary regulatory forbearance:</li> <li>The Bank of Russia eased N26 (N27) liquidity coverage ratio and conditions under irrevocable credit lines for SIFIs with total limit raised to Rub 5 tn for the period from 1 April 2020 through 31 March 2021.</li> <li>The Bank of Russia decided to postpone several amendments to the regulation of credit institutions, incl. the introduction of the large exposures concentration ratio (N30) until 1 January 2022.</li> <li>The Bank of Russia reduced risk-weight add-ons for mortgage loans and loans for construction co-funding with downpayment from 15 to 20% granted in rubles from 1 April 2020 from 100 to 20-80 p.p. depending on the PTI ratio.</li> </ul>
1 January 2020	<ul> <li>New standardised approach to credit risk assessment in accordance with "Basel III: Finalising post-crisis reforms":</li> <li>Corporate exposures received a 100% risk weight, except: (1) "investment class" corporates (65%); (2) 85% risk weight for claims to small and medium-sized enterprises (SMEs) assessed on an individual basis, with the current 75% risk weight remaining for SMEs assessed on a portfolio basis; and (3) 'special-purpose lending' class with differentiated risk ratios (80-130%) depending on a lending type (project finance, object or commodity finance).</li> <li>Earlier, in June 2019, lower risk-weights for sovereign exposures in foreign currency and for lending with export guarantees were introduced (50% instead of 100%).</li> <li>Higher risk ratios (instead of the current 150% ratio) applies to investments in legal entities' unlisted shares (stocks): 400% for short-term speculative investments and 250% for other investments (with a five-year transition period established).</li> <li>For loans invested by borrowers in other legal entities' authorised capital, the risk ratio has been increased from the current 150% to 200%, effective 1 January 2020.</li> <li>Effective from 1 January 2021, 150% risk ratio set for the unsecured part of default loans (without collateral recognised to reduce credit risk) where estimated loan loss provision is below 20%.</li> <li>The total insider risk ratio (N10.1) has been cancelled.</li> </ul>





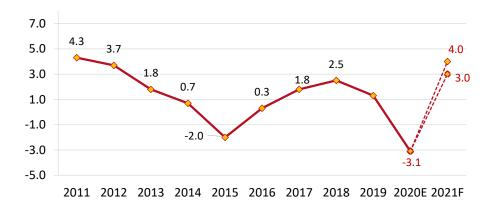
# RUSSIAN MACRO UPDATE



## **KEY INDICATORS**

### Russian economy started to recover in 2016 and moderated in 2019

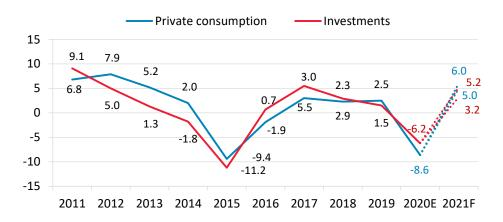
Figure 1: Real GDP growth dynamics (YoY, %)



#### Figure 3: Russian Ruble volatility remains low while in free-floating



Figure 2: Private consumption and investment dynamics (YoY, %)



#### Figure 4: Retail sales and real wages dynamics (YoY, %)

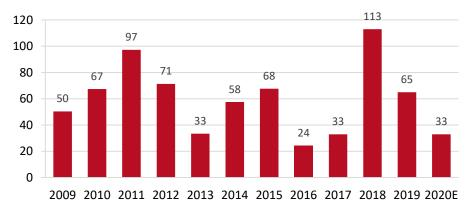


## MACROFINANCE

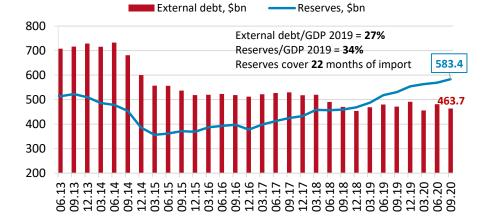
Bank of Russia

### Solid fiscal and external positions

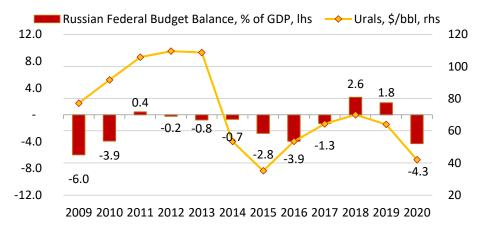
Figure 5: As estimated by the Bank of Russia, current account surplus amounted to USD 33 bn in 2020



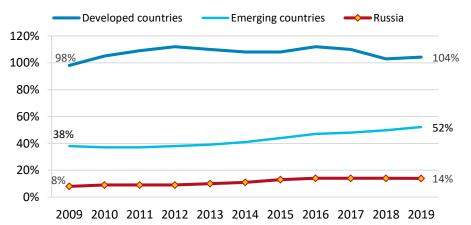
#### Figure 7: Significant international reserves assuring financial stability



#### Figure 6: Strong fiscal position: budget consolidation and fiscal rule



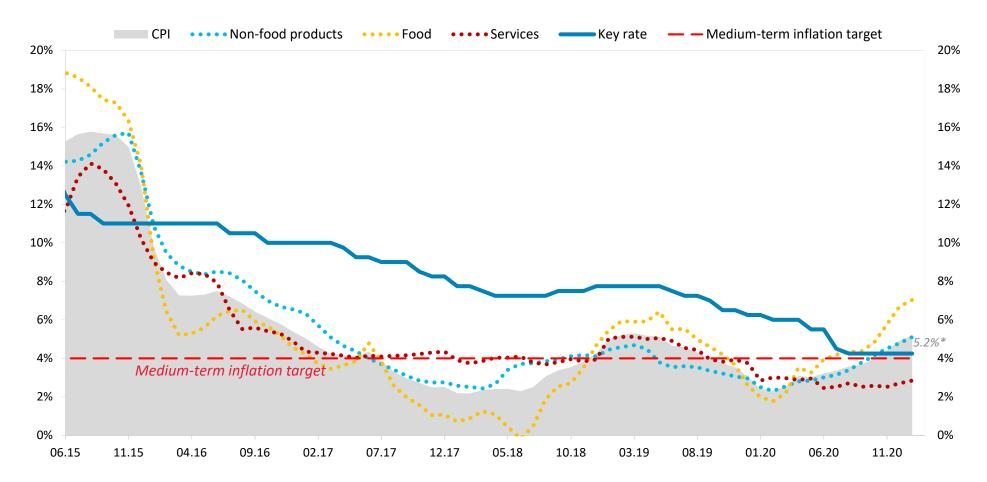
#### Figure 8: Sovereign debt to GDP lowest in both EM and DM spaces





### **INFLATION** Medium-term inflation target is set at around 4%

Figure 9: Inflation (YoY, %)



## INFLATION EXPECTATIONS

### Inflation expectations of households and businesses remain elevated

			20	18			20	19				20	20			2021
	Expect. horizon	I	11		IV	I	П		IV	1	Ш		Oct	Nov	Dec	Jan
Inflation expectations (absolute numl	bers), %															
Households																
FOM (median, expected inflation)	Next 12 months	8.5	9.8	10.1	10.2	9.1	9.4	8.9	9.0	7.9	-	8.9	9.7	10.1	12.0	12.8
FOM (subgroup with savings)	Next 12 months	8.0	9.0	9.2	9.1	8.0	8.3	8.4	8.3	6.9	-	8.1	9.0	9.6	10.9	11.1
FOM (subgroup without savings)	Next 12 months	8.8	10.3	10.5	10.8	9.8	10.0	9.2	9.4	8.5	-	9.6	10.0	10.6	12.0	13.2
FOM (median, observed inflation)	Past 12 months	9.2	10.6	10.2	10.2	10.0	10.2	9.9	9.4	8.3	-	9.4	9.6	10.7	11.5	10.5
FOM (subgroup with savings)	Past 12 months	8.4	9.7	10.0	9.2	9.2	9.0	9.4	8.7	7.2	-	8.5	9.1	10.0	10.6	9.3
FOM (subgroup without savings)	Past 12 months	9.6	11.2	10.4	10.8	10.8	11.1	10.4	9.6	8.6	-	9.9	9.8	11.2	11.7	11.1
Professional analysts																
Bloomberg	2021									4.0	3.6	3.9	3.9	3.5	3.6	3.7
Bloomberg	2022									3.9	3.7	3.8	3.8	3.8	3.8	3.8
Financial markets																
OFZ IN (option not subtracted)	2023	3.9	4.7	5.5	5.1	4.6	3.9	3.2	2.8	3.5	2.3	2.6	2.6	3.5	3.7	3.0
OFZ IN (option not subtracted)	2028		4.7	5.5	5.2	4.9	4.1	3.5	3.4	4.1	3.0	3.5	3.3	3.8	3.8	3.5
Inflation expectations (balanced inde	ex*)															
Businesses																
Bank of Russia monitoring	Next 3 months	6.8	10.2	12.6	16.5	10.6	9.9	8.3	8.5	18.1	15.1	17.5	20.3	20.5	19.0	18.3
PMI M, input prices, diff. index	Current month		70.3	69.1	62.5	66.2	54.6	54.3	54.0	59.8	58.8	63.3	72.5	77.1	78.5	-
PMI M, output prices, diff. index	Current month		56.6	56.8	52.5	56.1	51.5	50.4	50.4	55.4	51.6	53.0	57.1	58.3	60.6	-
PMI S, input prices, diff. index	Current month		61.8	59.4	60.4	60.3	56.3	55.3	55.6	61.5	55.9	58.6	58.0	64.5	60.4	-
PMI S, prices charged, diff. index	Current month		52.1	51.3	53.0	54.6	52.5	52.3	52.4	54.2	49.7	53.5	53.1	53.6	54.7	-

\*Balanced index is the difference between the shares of those who expect prices to rise and to fall.

\*\*Households surveys in Apr-July were conducted by phone, their results are not comparable with those obtained later.

# **ECONOMIC FORECASTS (1)**

### Medium-term outlook for the Russian economy

Key parameters of the Bank of Russia's forecast scenarios	2020		BASELINE	
(growth as % of previous year, if not indicated otherwise)	(actual/estimate)	2021	2022	2023
Inflation, as % in December year-on-year	4.9	3.7-4.2	4.0	4.0
Inflation, average for the year, as % year-on-year	3.4	4.4-4.8	4.0	4.0
Gross domestic product	-3.1	3.0-4.0	2.5-3.5	2.0-3.0
Final consumption expenditure	-5.2	4.7-5.7	2.0-3.0	1.8-2.8
– households	-8.6	5.0-6.0	2.5-3.5	2.0-3.0
Gross capital formation	-4.2	3.9-5.9	3.0-5.0	2.5-4.5
<ul> <li>gross fixed capital formation</li> </ul>	-6.2	3.2-5.2	2.4-4.4	2.5-4.5
Exports	-5.1	1.1-3.1	3.6-5.6	2.2-4.2
Imports	-13.7	8.9-10.9	3.4-5.4	2.9-4.9
Money supply in national definition	13.5	10-14	7-11	7-11
Claims on organisations and households in rubles and foreign currency*	10.9	9-13	7-11	7-11
<ul> <li>on organisations</li> </ul>	10.2	7-11	6-10	6-10
<ul> <li>on households, including</li> </ul>	12.9	14-18	10-14	10-14
mortgage loans	21.2	16-20	14-18	14-18

\*Banking sector claims on organisations and households means all of the banking sector's claims on non-financial and financial institutions and households in rubles, foreign currency and precious metals, including loans issued (including overdue loans), overdue interest on loans, credit institutions' investment in debt and equity securities and promissory notes, as well as other forms of equity interest in non-financial and financial institutions, and other accounts receivable from settlement operations involving non-financial and financial institutions and households.

Claims' growth rates are given with the exclusion of foreign currency revaluation. In order to exclude the effect of foreign currency revaluation the growth of claims in foreign currency and precious metals is converted to rubles using the period average USDRUB exchange rate

#### Source: Bank of Russia

# **ECONOMIC FORECASTS (2)**

### Medium-term outlook for the Russian economy

Russia's balance of payments indicators*	2020		BASELINE		
(billions of US dollars)	(estimate)	2021	2022	2023	
Current account	33	39	29	25	
Balance of trade	89	119	116	119	
Exports	330	375	389	406	
Imports	240	256	273	287	
Balance of services	-18	-35	-41	-48	
Exports	45	49	53	58	
Imports	63	84	94	106	
Balance of primary and secondary income	-39	-45	-46	-47	
Current and capital account balance	32	39	29	25	
Financial account (excluding reserve assets)	50	26	12	6	
Government and the central bank	-2	-9	-8	-9	
Private sector	52	35	20	15	
Net errors and omissions	4	0	0	0	
Change in reserve assets ('+' – increase, '-' – decrease)	-14	13	17	19	
Urals price, average for the year, US dollars per barrel	42	50	50	50	

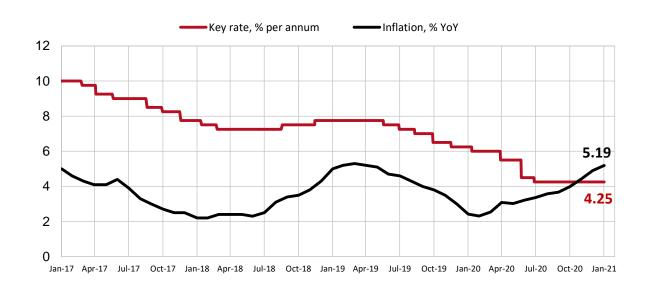
\* Using the methodology of the 6th edition of "Balance of Payments and International Investment Position Manual" (BPM6). In the Financial account "+" stands for net lending, "-" – for net borrowing. Due to rounding total results may differ from the sum of respective values.

Source: Bank of Russia



# **MONETARY POLICY (1)**

- In December and January, prices continued to grow at an elevated pace. Demand is recovering faster and more sustainably than expected. At the same time, supply-side restrictions are still in place and continue to exert upward pressure on prices.
- Accelerated vaccination rates, as well as expectations of additional fiscal support measures in certain countries, contribute to the growth of prices in financial and commodity markets.
- □ In this context, disinflationary risks no longer prevail over a one-year horizon, and the Bank of Russia has increased its 2021 inflation forecast to 3.7–4.2%.
- □ Moving forward, given the current monetary policy stance, annual inflation will stay close to 4%.



Decision as of February 12, 2021

The Bank of Russia keeps the key rate at 4.25% p.a.

#### Signal

"If the situation develops in line with the baseline forecast, the Bank of Russia will determine the timeline and pace of a return to neutral monetary policy taking into account the still high heterogeneity of current economic and price movement trends, actual and expected inflation dynamics relative to the target, economic developments over the forecast horizon, as well as risks posed by domestic and external conditions and the reaction of financial markets."



# MONETARY POLICY (2)

Monetary Policy Guidelines 2021-2023: matrix of macroeconomic forecast scenarios

### The key point is the dynamics of potential and demand

		Dem	and
		Sustainable recovery	Long and unsustainable recovery
	Moderate decline of potential	<ul> <li>Baseline</li> <li>The weakening of epidemiological risks</li> <li>Moderate decline in potential GDP trajectory</li> <li>Recovery in household consumer activity, comparable to other post-crisis episodes</li> <li>Gradual recovery of investment activity</li> <li>Gradual fiscal consolidation in line with the planned return to the parameters of the fiscal rule in 2022</li> </ul>	<ul> <li>Disinflationary</li> <li>The dynamics of potential GDP corresponds to the baseline scenario</li> <li>Slower recovery of demand due to the prolonged nature of the pandemic</li> <li>Sustainable deviation of inflation downwards from the target</li> <li>Longer and more pronounced accommodative monetary policy than in the baseline scenario</li> </ul>
Supply	Deep decline of potential	<ul> <li>Proinflationary</li> <li>The potential of the economy is falling significantly more than in the baseline scenario</li> <li>Consumer demand is recovering steadily, and investment is recovering more slowly than in the baseline scenario</li> <li>The economy is returning to its potential (lower than before) in 2021 and even exceeds it somewhat, which creates pro-inflationary risks</li> <li>Inflation returns to the target by Q3 and Q4 of 2022 and remains close to the target further on</li> <li>A temporary shift to a moderately tight monetary policy with a return to neutral monetary policy by the end of the projection period is possible</li> </ul>	<ul> <li>Risk</li> <li>Possible escalation of geopolitical risks, credit crisis in countries with high debt levels</li> <li>Reduction of the potential is greater than in the baseline scenario</li> <li>External shocks create significant pro-inflationary pressures in 2021, then inflation falls below target under the influence of weak demand. Inflation stabilises close to 4% after 2023</li> <li>Temporary significant tightening of monetary policy with a return to accommodative policy in the second half of the forecast period</li> </ul>

Source: Bank of Russia

## **INTERNATIONAL RESERVES**

#### Foreign exchange and gold assets by asset class

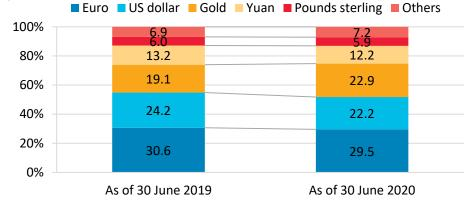
	As of 30 .	lune 2019	As of 30 .	lune 2020	Change in	
Assets	billions of US dollars	share of assets, %	billions of US dollars	share of assets, %	Jul 2019-June 2020, billions of US dollars	
Government securities of foreign issuers*	206.2	39.9	218.3	38.9	12.1	
Deposits and account balances with foreign counterparties	147.5	28.5	138.8	24.7	-8.7	
Gold	98.7	19.1	128.5	22.9	29.9	
Non-government securities of foreign issuers	36.4	7.0	45.8	8.2	9.4	
International organisations securities	15.8	3.1	23.5	4.2	7.7	
Reverse repo operations with foreign counterparties	2.6	0.5	3.6	0.6	1.1	
Claims in foreign currency on Russian counterparties and issuers**	2.7	0.5	1.4	0.2	-1.3	
Net position with the IMF	7.2	1.4	1.0	0.2	-6.2	
Claims on foreign counterparties on foreign currency supply	-0.1	0.0	0.2	0.0	0.3	
Total***	516.8	100.0	561.1	100.0	44.3	

\* Securities issued by a foreign government or foreign issuers with explicit government guarantee.

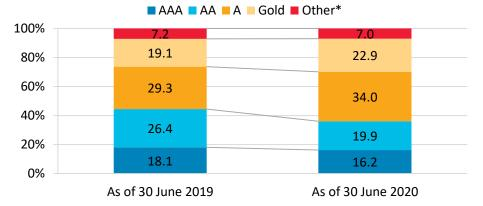
\*\* Claims on Russian credit institutions, Eurobonds of the Russian Federation and other Russian issuers.

\*\*\* The total value may differ from the sum of asset classes values due to rounding.

# Figure 10: Bank of Russia foreign exchange and gold assets by currency\* (% of market value)



#### Figure 11: Bank of Russia foreign exchange and gold assets by credit rating, %



\* The distribution takes into account unsettled conversion transactions as of 31 December 2018 and 31 December 2019. \* Mainly claims on Russian counterparties and issuers and Russia's net position with the IMF.

Source: Bank of Russia





# FINANCIAL SECTOR OVERVIEW



# FINANCIAL MARKET DEVELOPMENT STRATEGY

### Guidelines for the Development of the Russian Financial Market in 2019 - 2021

The Bank of Russia Guidelines for the Development of the Russian Financial Market in 2019 – 2021 cover the following key areas and activities:



Building reliable financial environment



Improving financial inclusion and availability of capital

- Involvement of financial consumer ombudsmen in disputes resolution
- Increase of personal responsibility of management
- Limited employment opportunities in financial sector for malicious (unscrupulous) people
- Development of qualified investor institute
- Increase of responsibility for substandard sale of financial products
- Unified financial transactions register

- Introduction of individual pension capital accounts
- Introduction of "green" bonds
- Crowdfunding
- Introduction of new rules for crediting private-public partnerships
- Development of concession projects
- Marketplace project launch
- Introduction of financial services access points map
- Development of remote identification and unified biometric system
- Development of electronic insurance services distribution channels
- Improving insurance services inclusion in Russian regions



# Developing market competitiveness

- Implementation of integrated road map for developing competition in various sectors of Russian economy approved by the Government
- Building biometric database
- Credit history bureau reform
- Marketplace project launch
- Faster payment system in force
- Testing of digital identification platform
- "Regulatory sandbox" project development
- Bank of Russia's withdrawal from the capital of banks undergoing resolution after their financial rehabilitation



- Ensuring financial stability
- Control for the population indebtedness and prevention of excessive risk accumulation in the segment
- Risk-based approach to insurance market participants
- Widening the list of financial non-credit institutions subject to stress testing
- Improving the toolkit for macroprudential stress testing



## BANKING SECTOR: CURRENT AGENDA

Shaping a favourable operating environment and supporting market competition

**Proportional banking regulation:** differentiating regulatory burden for banks based on their size and simplifying requirements for smaller banks focused on retail and SME lending

New resolution mechanism: reducing financial costs and execution period of the resolution procedure

Introduction of PTI ratio in order to regulate the consumer lending market more efficiently

Development of banking supervision: introduction of the Basel Committee on Banking Supervision (BCBS) standard on capital requirements for banks` equity investment in funds (since December 16, 2017) **Risk-oriented supervision:** aiming to remedy problematic situations in banks at an early stage

**Development of macroprudential regulation:** streamlining the regulation, introducing countercyclical approach

New regulations to the credit bureaus: authorising several strategic credit bureaus with the function of aggregating information on debt payments

Basel II and III in force: Leverage ratio (except for banks with basic license), NSFR – for Domestic-SIBs



### **BANKING SECTOR: PROPORTIONAL REGULATION** Differentiating regulatory burden for banks depending on their size

Regulatory burden depends on license type



- Minimum size of capital (own funds) RUB 300 mln
- Only 5 mandatory requirements, including H1.0, H1.2, H3, H6, H25 ratios
- Limitations on international operations
- Simplified disclosure rules not required to disclose information on accepted risks, their assessment or management procedures, or any information on financial instruments included in the calculation of their own funds (capital)
- Technically complicated international standards are non applicable

### **BASIC LICENSE**



- Minimum size of capital (own funds)
   RUB 1 bln
- May carry out all banking operations set forth by the law
- All mandatory requirements set by the Bank of Russia must be met
- Must be compliant with all international standards
- Financial reporting fully compliant with RAS and IFRS



Systemically important financial institutions (SIFI) are subject to:

- Higher capital adequacy requirements
- Advanced risk management approach

### **UNIVERSAL LICENSE**

On 1 June 2017, Federal Law No. 92-FZ dated 1 May 2017 came into force. It envisages the introduction of proportional regulation designed to set up a regulatory balance for banks differing in scale and in the nature of operations. 123 banks hold basic license, as of 1 November 2020.

### BANKING SECTOR: NEW RESOLUTION MECHANISM\*

The bank resolution mechanism implemented in 2017 is designed to reduce both costs and time while enhancing control over resolution processes

In 2017 the Bank of Russia adopted a new resolution mechanism, involving the CBR's direct participation in the capital of the banks under resolution. Over 2017-2019, measures were taken to rehabilitate three major systemically important financial groups: **Promsvyazbank, Otkritie, B&N Bank**, and two regionally important banks: **Moscow Industrial Bank and Asian-Pacific Bank**.

Resolution measures have been applied to Promsvyazbank PJSC, Public Joint-Stock Company "Bank Otkritie Financial Corporation", B&N Bank and PJSC Asian-Pacific Bank, which established permanent administration bodies, and now these banks are supervised by the Bank of Russia under the general mode.

Deposit Insurance Agency acquired over 99.99% of Promsvyazbank PJSC's shares, and then transferred them to the Russian government.

Public Joint-Stock Company "Bank Otkritie Financial Corporation" and B&N Bank became a basis for a universal financial group.

✓ NB TRUST, Bank AVB and "Rost Bank" (JSC) provided a basis for the Non-Core Asset Bank, which received the non-core and bad assets of the banks under resolution.

### Update on current status

Bank FC Otkritie
 Bank of Russia is developing a strategy
 for exiting the capital of
 the Otkritie group with the help from
 investment consultants and is looking
 for investors who would buy the group's
 shares.

Recapitalization: RUB **556** bln Deposit Balance: RUB **0** 

#### Asian-Pacific Bank

Bank of Russia is looking for investors who would buy the Asian-Pacific Bank group's shares.

Recapitalization: RUB **9** bln Deposit Balance: RUB **0** 

#### NB Trust bank

Non-Core Asset Bank's work with bad and non-core assets is planned to be completed in 2023. There are no plans to sell the bank afterwards.

Recapitalization: RUB **1** bln Deposit Balance: RUB **1,668** bln

\*A new bank resolution mechanism involving the Bank of Russia has been implemented since 2017. Besides, since 2008, the "credit" mechanism of bank resolution with DIA's participation has also been in use. Under the latter mechanism, DIA engages an investor and afterwards may provide the bank with financial assistance at a preferential rate; such loans are funded by the Bank of Russia.

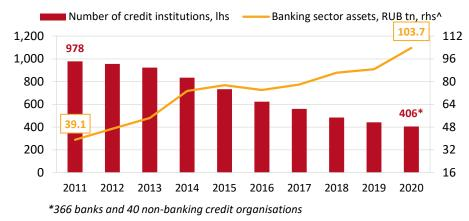




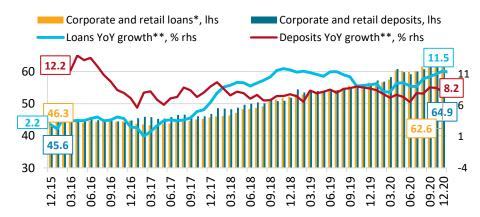
## **BANKING SECTOR: KEY FIGURES**

### Active supervision and tighter regulation allowed to strengthen the health of the banking sector

Figure 12: In 2013-2020 more than 450 licenses were revoked causing almost no impact on the banking sector's total assets



#### Figure 14: Loans and deposits volume (RUB tn) and growth rates

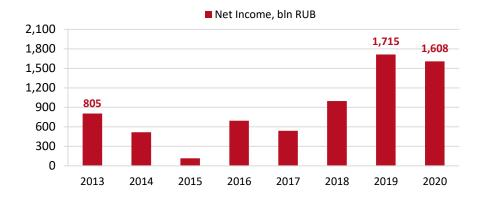


^Since 01.11.2020 assets are shown net of created provisions. Data for retrospective periods restated.

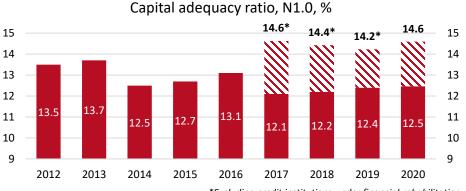
\*Since 01.01.2020 corporate loans include loans to financial and non-financial organizations (excl. credit organizations). Data for retrospective periods restated

\*\*YoY, ccy adj. by credit institutions operating as of the reporting date. Since 01.01.2020 annual growth rate is based on chain method. Data for retrospective periods restated

Figure 13: Banking sector profitability restored



#### Figure 15: Banks hold an acceptable level of capital under Basel III



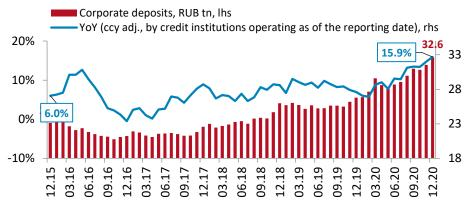
\*Excluding credit institutions under financial rehabilitation procedure



## BANKING SECTOR: FUNDING

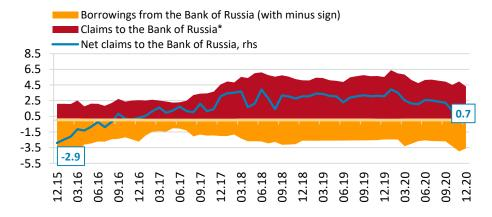
### The funding of the banking sector mostly comes from corporate and retail deposits

Figure 16: In December 2020 corporate deposits grew by 15.9% YoY to RUB 32.6 tn



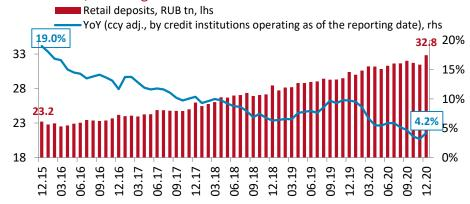
\*Since 01.01.2020 annual growth rate is based on chain method. Data for retrospective periods restated.

#### Figure 18: Operations with the Bank of Russia, tn RUB



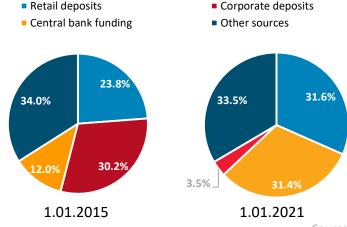
\*excluding Mandatory cash balances by credit organizations with the Bank of Russia

Figure 17: In December 2020 retail deposits demonstrated growth of 4.2% YoY, reaching RUB 32.8 tn



\*Since 01.01.2020 annual growth rate is based on chain method. Data for retrospective periods restated. Retail deposits are shown net of escrow accounts, data for restrospective periods restated

#### Figure 19: Sources of funding, % of total liabilities

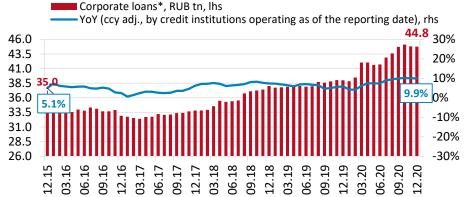


Source: Bank of Russia



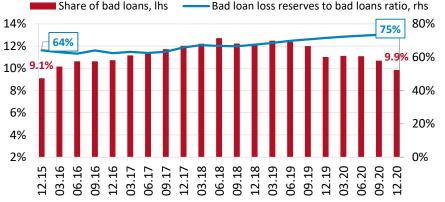
### BANKING SECTOR: LENDING The growth pace of retail loans has started to moderate

Figure 20: Corporate lending increased 9.9% YoY in December 2020



\*Since 01.01.2020 corporate loans include loans to financial and non-financial organizations (excl. credit organizations). Data for retrospective periods restated

Figure 22: Share of bad corporate loans\*\* slightly decreased to 9.9% as of YE 2020, while the bad loan loss reserves to bad loans ratio accounted for 75%



G

09.16

12.16

03.17 06.17

10.7

-5.6%

03.16 06.16

IΟ

12.

Retail loans, RUB tn, lhs

\*Since 01.01.2020 annual growth rate is based on chain method. Data for retrospective periods restated

03.18 06.18 09.18 12.18 03.19 06.19 09.19 12.19 03.20 06.20 09.20

12.17

09.17

#### Figure 23: Due to COVID-19 pandemic retail loans guality demonstrates slight decrease: the share of bad loans\*\* reached 7.4% as of YE 2020

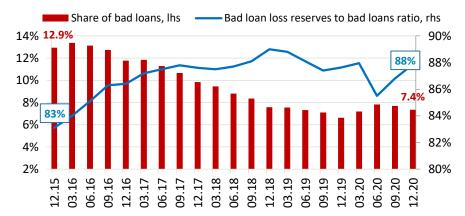


Figure 21: Retail lending growth increased 13.5% YoY in December 2020

- YoY (ccy adj., by credit institutions operating as of the reporting date), rhs



20.0 25%

13.5%

12.20

20%

15%

10%

5%

0%


-5%

-10%

\*\* Loans classified into quality category of IV and V according to the requirements of Regulation No.590-P

Quality category IV - high credit risk (probability of financial losses due to non-performance or improper performance of obligations by the borrower requires its depreciation by 51 to 100 per cent); Quality category V - no possibility of loan repayment due to the borrower's inability or refusal to meet loan commitments, which requires complete (100 per cent) depreciation of the loan

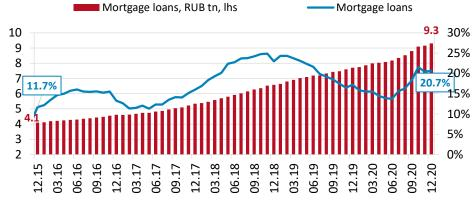
<sup>21.5</sup> 20.5 19.5 17.5 16.5 14.5 12.5 11 10.5 9



# BANKING SECTOR: MORTGAGE SEGMENT

### Mortgage loans have been the key driver of credit expansion in 2020

Figure 24: Mortgage lending growth increased 20.7% YoY in December 2020



\*Since 01.01.2020 annual growth rate is based on chain method. Data for retrospective periods restated. Figure 26: Distribution of mortgage loans by LTV

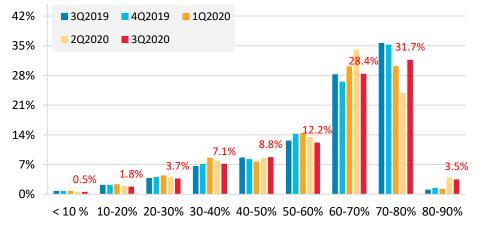


Figure 25: Share of NPLs remains at historically low levels

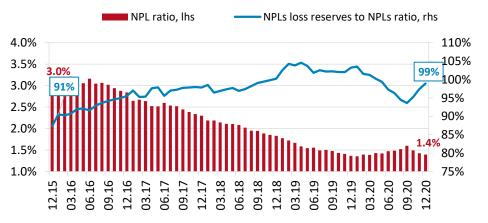


Figure 27: Risk weight add-ons applied to RUB mortgage loans depending on the LTV and the PTI (applied from 1 April 2020)

		PTI interval, %									
		0-30	30-40	40-50	50-60	60-70	70-80	80+	PTI not calculated		
	80-85	0.2	0.3	0.4	0.5	0.6	0.7	0.8	0.5		
LTV	85-90	1.0	1.0	1.0	1.0	1.0	1.0	1.0	1.0		
	90+	2.0 for the whole term (excl. loans repaid with the use of the maternity capital)									

\*Risk weight add-ons applied from 1 April 2020 to mortgage loans issued from 1 April 2020 Source: Bank of Russia

LTV interval



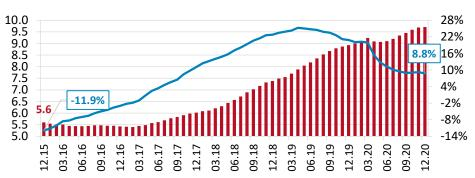
# BANKING SECTOR: UNSECURED CONSUMER LENDING

### Unsecured lending market growth rate has somewhat moderated following new macroprudential regulations

Figure 28: Unsecured consumer lending growth decreased to 8.8% YoY in December 2020

- YoY (by credit institutions operating as of the reporting date), rhs

Figure 29: Distribution of unsecured consumer loan issuance by payment to income ratio (under CBR Ordinance No. 4892-U), %

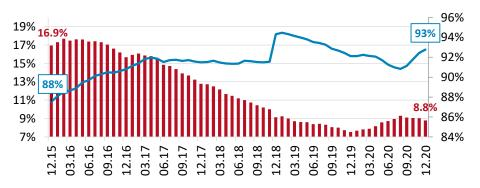


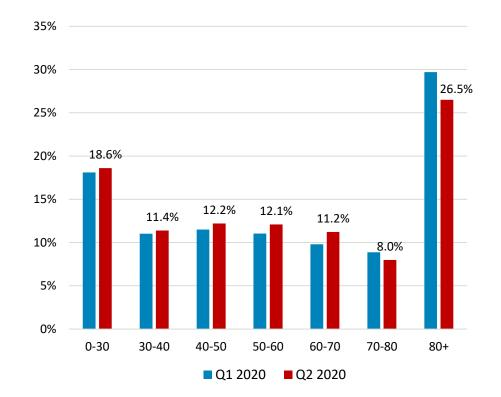
\*Since 01.01.2020 annual growth rate is based on chain method. Data for retrospective periods restated.

#### Figure 30: Share of NPLs amounted to 8.8% as of December 2020

Unsecured consumer loans, RUB tn, lhs

—— NPLs loss reserves to NPLs ratio, rhs





NPL ratio, lhs



### **BANKING SECTOR: INTRODUCTION OF PTI** The Bank of Russia introduces a payment to income ratio for regulatory purposes

Effective from 1 September 2020, the Bank of Russia reduced add-ons to the risk coefficients depending on the payment to income ratio (PTI) and the effective interest rate (EIR).

		PTI interval, %											
		0-30	30-40	40-50	50-60	60-70	70-80	80+					
	0-10	0	0	0	0.1	0.3	0.5	0.8					
%	10-15	0	0	0	0.2	0.4	0.6	0.9					
interval,	15-20	0.2	0.2	0.2	0.6	0.9	1.0	1.3					
	20-25	0.5	0.5	0.5	1.0	1.3	1.4	1.7					
EIR	25-30	0.9	0.9	0.9	1.4	1.6	1.8	2.0					
	30-35	2.0	2.0	2.0	2.1	2.2	2.3	2.5					
	35+	5.0	5.0	5.0	5.0	5.0	5.0	5.0					
EIR	interval, 9	% <b>0</b> -	10 10-1	.5 15-20	) 20-25	25-30	30-35	35+					
Valu	ie of add-	ons 💋	.1 0.2	0.6	1.0	1.4	2.1	5.0					

#### Values of add-ons to the risk coefficients applied to unsecured consumer loans subject to calculation of PTI

Higher level of add-ons are applied to loans with PTI exceeding 50%.

Banks calculate PTI in accordance with Appendix 1 to Bank of Russia Ordinance No. 4892-U when making a decision on granting a loan in the amount (total credit amount) of ₽10,000 or more or an increase in the total credit amount on a bank card.

Values of add-ons to the risk coefficients applied to unsecured consumer loans for which PTI calculation is not obligatory



### BANKING SECTOR: INTEREST RATES Interest rates trending down again after a temporary pickup over 2019

Figure 31: Weighted average long-term interest rates on loans in rubles, %\*

Corporate loan rates
 Retail loan rates

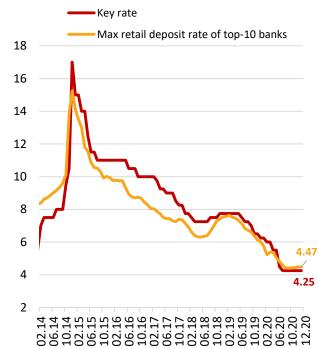




Figure 32: Weighted average long-term

interest rates on deposits in rubles, %\*

Figure 33: Max interest rate on retail deposits in rubles of top-10 banks and Bank of Russia's policy rate, %

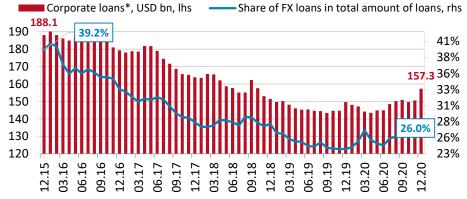




# BANKING SECTOR: DEDOLLARISATION

### Dollarization of the banking sector has notably reduced over the last years

Figure 34: Corporate FX lending declined significantly over the past few years



\*Since 01.01.2020 corporate loans include loans to financial and non-financial organizations (excl. credit organizations). Data for retrospective periods restated.

Figure 36: Due to ruble depreciation the share of corporate and retail FX deposits in total amount of deposits has risen vs. YE 2019

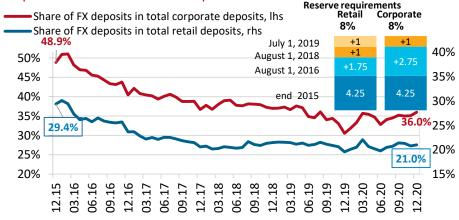
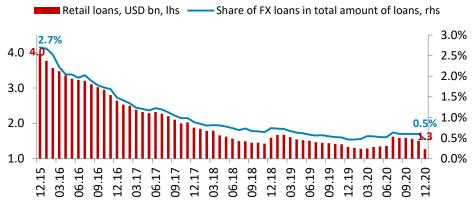
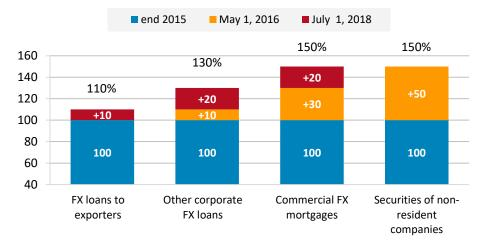


Figure 35: Retail FX loan portfolio is insignificant in size



#### Figure 37: Risk weights applied to FX assets, %

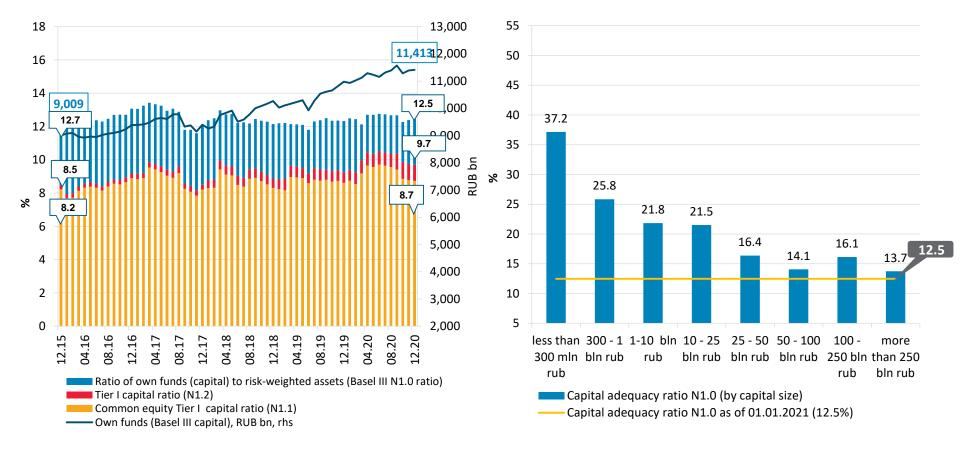




### BANKING SECTOR: CAPITAL ADEQUACY High quality capital base and solid capital adequacy levels under Basel III standards

Figure 38: Capital adequacy ratio for the banking sector remains stable (12.3% on 1.01.20 and 12.5% 1.01.21)

Figure 39: Credit organizations with capital exceeding RUB 25 bln have lower buffer vs N1.0 minimum requirement due to the economies of scale



## BANKING SECTOR: SYSTEMICALLY IMPORTANT FINANCIAL INSTITUTIONS The Bank of Russia has approved the list of SIFI and buffers for capital adequacy ratios

List of systemically important financial institutions

NՉ	Company name	Assets, RUB tn
1	Sberbank	34.8
2	VTB Bank	17.2
3	Gazprombank	7.5
4	Alfa-Bank	4.8
5	Russian Agricultural Bank	4.1
6	Credit Bank of Moscow	3.0
7	Bank FC Otkritie	2.9
8	Sovcombank	1.5
9	Promsvyazbank	n/a
10	Rosbank	1.4
11	Raiffeisenbank	1.5
12	UniCredit Bank	1.3

Assets as of January 2021

Systemically important financial institutions account for 75% of total assets of the Russian banking sector

#### Capital adequacy requirements

50%						
0%						
00%						
)17 2	018	2019	2020			
25% 1.8	375% 2	2.25% 2	.50%*			
<b>3</b> 5% 0.	65% (	).65%	1.0%			
9%	0%	0%	0%			
Minimum capital adequacy ratios for						
)17 2	018	2019	2020			
1% 7	.0% 7	7.65%	8.0%			
6% 8	.5% 9	9.15%	9.5%			
6% 10	).5% 1	1.15%	11.5%			
	25% 1.8 35% 0. 0% 0 017 2 1% 7 6% 8	D0%         D0%         D0%         D17       2018         25%       1.875%       2         35%       0.65%       0         D17       2018         D17       2018         D17       2018         1%       7.0%       7         6%       8.5%       9	D0%       D0%         D0%       D0%         D17       2018       2019         25%       1.875%       2.25%       2         35%       0.65%       0.65%       0         0%       0%       0%       0%         017       2018       2019         1%       7.0%       7.65%         6%       8.5%       9.15%			

\*Capital conservation buffer was raised in accordance with the schedule approved by the Bank of Russia throughout 2019 – it wat set at 1.875% from 1 January 2019, 2.0% from 1 April 2019, 2.125% from 1 July 2019, 2.25% from 1 October 2019, and 2.5% from 1 January 2020.



# MICROFINANCE

Microfinance is a vital part of financial system complementing banks to provide better financial inclusion

# **MFIs**

- Microfinance organizations (MFOs)
- ✓ Consumer credit cooperatives
- ✓ Credit Housing communities
- ✓ Pawnbrokers
- Agricultural credit cooperatives

Microfinance institutions (MFIs) provide financial services for customers with no access to banking products, service regions with an insufficient bank presence, offer financial products missing from bank product lines, boost financial literacy and help clients build their credit histories.

CBR keeps a state register of MFIs and supervises MFIs directly and via SROs. Currently there are about 7,300 MFI companies.

24% of the entire MFO microloan portfolio are microloans to small to medium enterprises (bearing 5-10% interest rate thanks to state support via MFOs).

Payday Loans, i.e. small, short-term unsecured loans (up to RUB 30k for 30 days) at high rates, are not a development priority and account for 23% of the entire MFO microloan portfolio.

Starting from 1 October 2019, microfinance organisations have to calculate the **PTI ratio** when taking a decision on extending loan of ₽10,000 or more.

For the loans with PTI of the borrower in excess of 50%, the level of add-on to the risk coefficients is set at 50% (65% starting from 1 January 2020).



## FINANCIAL STABILITY

## Macroprudential policy aimed at identifying and preventing potential systemic risks

#### Lending activity and credit risks

Growth in lending activity across sectors is varied. Against the backdrop of sustainable growth rates of lending to non-financial entities, accelerated growth paces of lending to individuals are reported.

Russian companies' debt on external liabilities, debt securities and loans from Russian banks has increased from 57% to 67% of GDP<sup>1</sup> since the start of the year. The rise in corporates' debt burden is more than 50% a result of revaluation of foreign currency liabilities.

The **unsecured consumer lending** market is recovering following negative trends in the first months of the pandemic. Annual growth rates of outstanding loans totalled 9.1%<sup>2</sup> as of 1 November 2020. Banks uphold their lending standards.

Loan debt saw accelerated growth rates in the **mortgage sector**. Outstanding loans under ruble-denominated mortgage loans grew by 22.2%<sup>3</sup> annually as of 1 November 2020. The quality of mortgage credit portfolio is also to a great extent determined by balanced growth in property prices.

#### Measures to support consumers and business amid the coronavirus infection outbreak

Amid rising coronavirus infection rates in certain regions of the Russian Federation this autumn, antiepidemic measures were tightened. In this context, the Bank of Russia decided to extend through 1 April 2021 its recommendation to financial organisations related to restructuring of loans to individuals and small and medium-sized entities confronted with an epidemic-induced deterioration in their financial position. Banks will be able to create these loan loss provisions through 1 July 2021.

#### **Capital adequacy**

The banking sector has a considerable stability margin in the form of the capital buffer of 5.5 trillion rubles<sup>4</sup>, as well as the macroprudential capital buffer in the amount of 0.6 trillion rubles, which can only be released based on a Bank of Russia decision. Both the capital stock and banks' profits enable the sector to support consumers and business via loan restructuring and thereby continue lending to the economy. As of 2 December 2020, the amount of restructured household and corporate loans totalled over 6.5 trillion rubles<sup>5</sup>.

**Decision** as of December 18, 2020

"The Bank of Russia's Board of Directors has decided to keep the countercyclical capital buffer (CCB) rate for Russian credit institutions at 0% of risk weighted assets..."

"...In the event of a further deterioration of credit standards and/or persistent accelerated growth in property prices, the Bank of Russia leaves open the option of a macroprudential policy tightening related to mortgage lending, aimed at maintaining the quality of banks' mortgage loan portfolios."

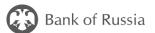
<sup>&</sup>lt;sup>1</sup> According to Reporting Form 0409101, Rosstat, Cbonds.

<sup>&</sup>lt;sup>2</sup> According to Section 3 of Reporting Form 0409115. For credit institutions operating as of the last reporting date, including previously restructured banks.

<sup>&</sup>lt;sup>3</sup> According to Reporting Form 0409316. Excluding rights of claim.

<sup>&</sup>lt;sup>4</sup> According to Reporting Form 0409135. The calculated value as of 30 September 2020 is the minimum buffer to absorb losses estimated based on three capital adequacy ratios, as well as based on reclassified unaudited CET1 profits and the positive effect of loss on risk-weighted assets.

<sup>&</sup>lt;sup>5</sup> According to a Bank of Russia survey.



# SECURITIES MARKET (1)

## Russia's financial market has been aligned with best international practices



## **Crisis-proven market infrastructure**

- the Moscow Exchange has built a secure and reliable infrastructure ensuring uninterrupted trading
- Trading rules do not stipulate any trading suspensions, reduction in trading hours, short sell bans or other restrictions
- T+2 settlement on equities, T+1 on OFZs, T+0 on corporate bonds

#### Upgraded corporate governance

- Updates to the Listing Rules have created a Sustainability Sector for financing ESS projects
- Creation of a two-tier Quotation List within the stock exchange listing
- Strong criteria for inclusion in the top-tier Quotation list
- Streamlined dividend rules for SOEs
- Corporate standards aligned with best international practices



### **Regulatory changes to promote investments**

- Capital gains on securities held for more than 3 years are tax-exempt
- Tax deductions for Individual Investment Accounts (IIA) type A – max RUB 52 000; for IIA type B – at the rate of investment income;
- Corporate bonds with yield of under the key rate + 5pp became tax-exempt on January 1, 2018



#### Simplified market access

- Euroclear and Clearstream settlement for equities and bonds
- Unified collateral pool for equities, bonds and FX markets
- International clearing system membership; Direct access to FX trading for large corporates
- Local investor base development (individual investment account system, tax incentives, etc.)
- High level of competition in the Russian financial market helps keep the cost of brokerage and depository services low
- Financial intermediaries are allowed to make both brokerage and depository operations



## Increased transparency

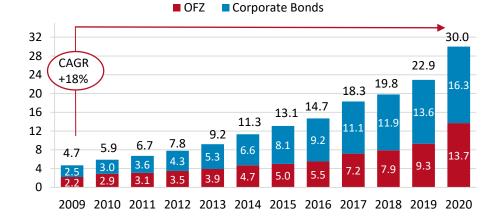
- Moscow Exchange instruments comply with the posttrade transparency requirements under MiFID II/MiFIR
- Mandatory audited IFRS for all public companies
- Strengthened regulation to prevent market manipulation and insider trading
- Improved disclosure practices
- Requirement to have a written description of dividend policy for the top-tier Quotation list
- Development of basic standards for professional market participants activities



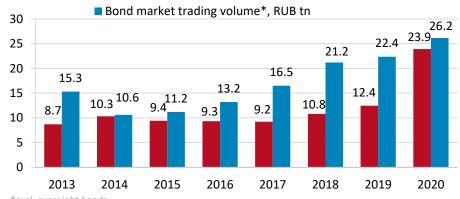
# SECURITIES MARKET (2)

## Growing a deeper Russian bond market with strong potential

Figure 40 : Volume of the Russian local bond market, RUB tn

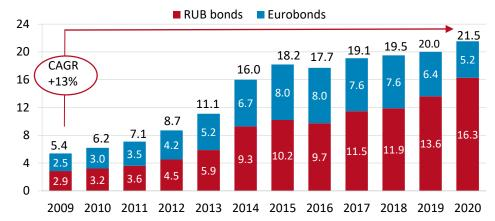


#### Figure 42: "Bondization" of the Russian financial market

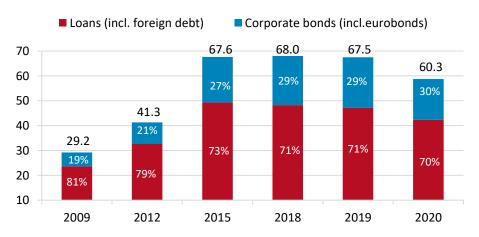


#### Equity market trading volume, RUB tn

#### Figure 41: Volume of the Russian corporate bond market, RUB tn



#### Figure 43: Corporate loans vs corporate bonds in Russia, RUB tn



\*excl. overnight bonds

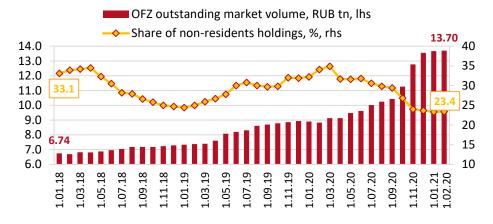
Source: Moscow Exchange, Cbonds



# **SECURITIES MARKET (3)**

## Russian OFZ market provides relatively high yields amid investment grade reliability

#### Figure 44: Russian OFZ market volume keeps growing



#### Figure 46: Bond market yields, key rate and RUONIA (% RUB)

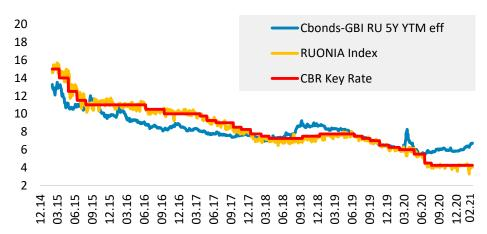
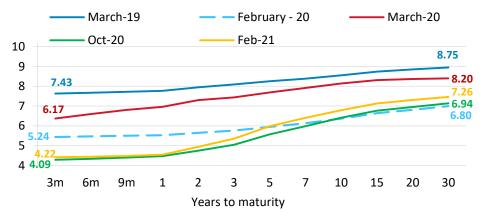
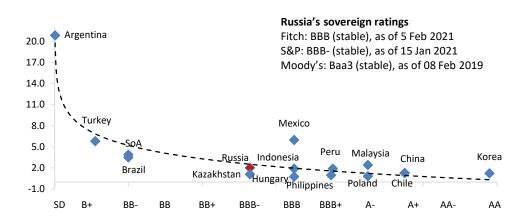


Figure 45: Zero-coupon OFZ yield curve, %



#### Figure 47: EM 10Y bond yields (% USD) on the background of credit ratings

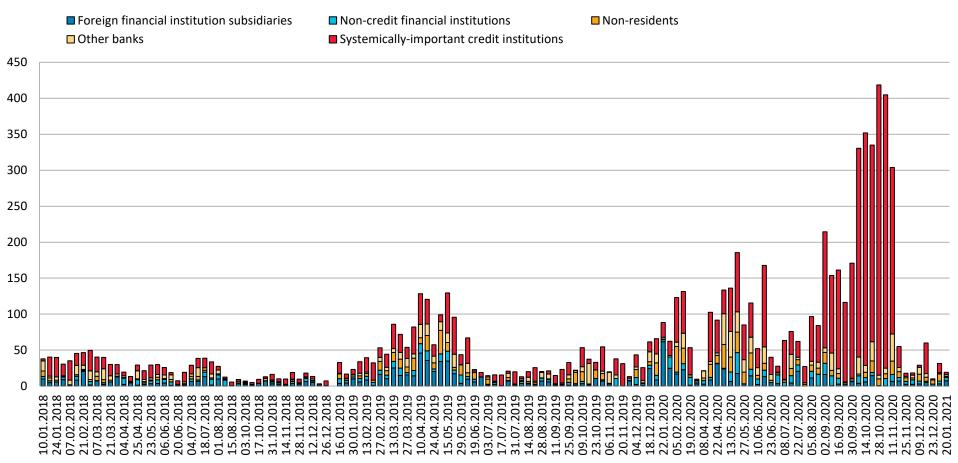




# SECURITIES MARKET (4)

Demand for OFZs placements remains sustainably high

#### Figure 48: OFZ placement dynamics in 2018 - 2021 (RUB bn)

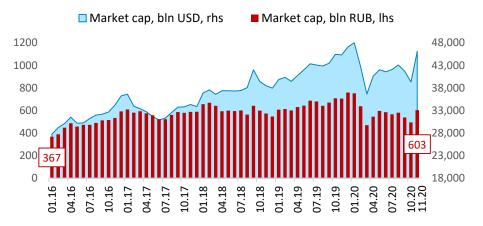




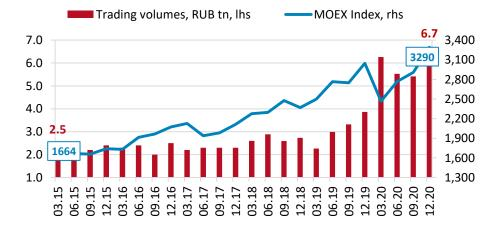
# **SECURITIES MARKET (5)**

### Russian equity market: key trends

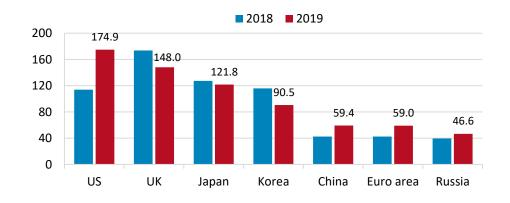
#### Figure 49: Russian Equity market cap, bln RUB & bln USD



#### Figure 51: Russian equities market trading volumes proves stable



#### Figure 50: Market capitalization to GDP ratio, %



#### Figure 52: Dividend yield (12M): Russia vs. EM, %

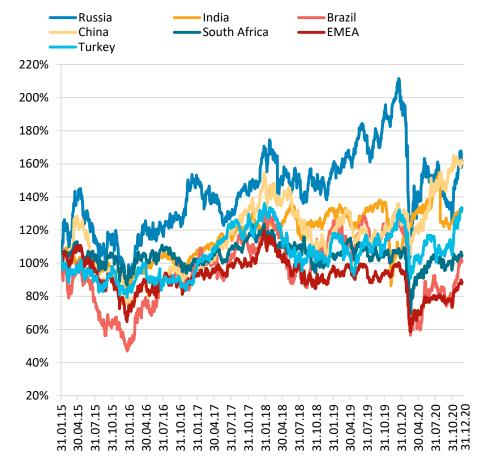


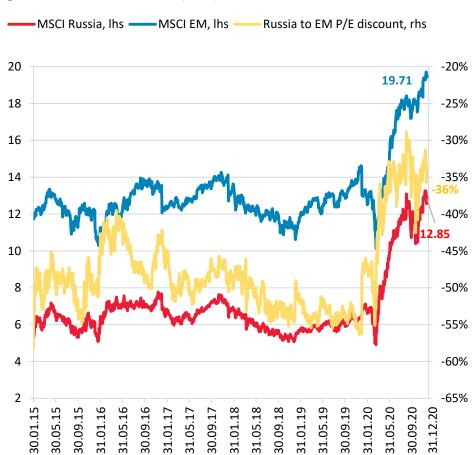
44



## SECURITIES MARKET (6) Russian equity market performance vs EM peers

#### Figure 53: Russian MSCI index vs EM peers (01.01.15 = 100%)





#### Figure 54: Forward P/E ratio (12m), MSCI Russia vs MSCI EM

# **CORPORATE GOVERNANCE**

## New corporate governance standards reflect best international practices

#### **Corporate governance**

- ✓ Guidance for members of financial institutions' Boards of Directors
- Recommendations on organizing and conducting self-assessment of the Boards of Directors' performance in public JSCs
- ✓ Recommendations on participation of the Board of Directors in development and management processes related to IT and information security risk management in public JSCs
- Russian public JSCs are implementing mandatory risk management and internal controls
- ✓ Implementation of an internal audit system will be mandatory for public JSCs since January 2021
- ✓ Information disclosure reform: reduction of administrative burden on issuers, elimination of excessive requirements for information disclosure (to be put in force since 1 October 2021)

## Next stage

Providing the possibility to hold general meetings of shareholders online

### **Corporate actions reform**

Amendments to the JSC Law :

- ✓ Protection against dilution of stakes in the authorized capital of JSCs and violation of dividend rights
- ✓ Determination of the price at which the issuer repurchases at the request of shareholders shares admitted to trading, taking into account their weighted average cost
- ✓ Legal uncertainty with regard to the votes of parties controlled by a party with an interest in the transaction has been eliminated

### Securities

Securities issuance reform: the procedure of securities issuance was simplified, electronic registration of securities' issues was launched

### Green, Social and Sustainable Finance

- ✓ Stewardship Code
- ✓ Legal framework for Green, Social and Infrastructural Bond Issuance
- ✓ Special Disclosure rules for Green, Social and Infrastructural Bonds' Issuers
- ✓ Mandatory right of redemption for green and social marked bond holders if capital allocated under Issuance was used improperly
- ✓ Sustainable Development Sector for Bonds on Moscow Exchange
- ✓ Two Sustainable Development Benchmarks ("Responsibility and Transparency", "Sustainable Development Vector")

**CBR corporate governance report**: annual monitoring of corporate governance practices and publication of the report on the CBR official site (only in Russian)

Source: Moscow Exchange



# COUNTERING MALPRACTICE

## Bank of Russia supervises conduct of financial market participants to promote fair competition

 Bank of Russia has implemented an effective system for countering malpractice such as market manipulation and insider trading, which is aimed at ensuring investors' equality and fair pricing.

✓ Bank of Russia identifies companies operating on the financial market without proper authorization (license) and running pyramid schemes, with a view to initiate responsive measures by the public authorities. The number of instances of such measures being taken by public authorities has increased almost 4x times in 2019 compared to 2018. The number of illegal lenders tends to decrease.



- In 2015, Bank of Russia became a signatory to the IOSCO MMoU.
- Intense cooperation with foreign financial market regulators in terms of exchanging information, including confidential information.
- Elaboration of international initiatives.

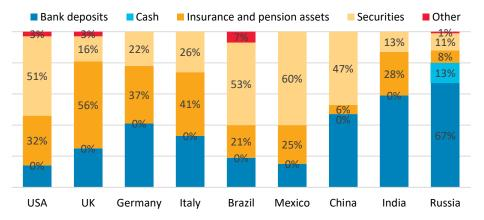
- Bank of Russia improves continuous monitoring of on-exchange trading for the purpose of maintaining financial stability and preventing system shocks caused by misconduct.
- On-exchange trades are supervised by the Analysis Center to identify unusual activity online.



## **INVESTMENT FUNDS**

## Local institutional investor base: the potential of investment funds

Figure 55: Majority of savings in Russia is held on bank deposits and in cash\*



#### Figure 57: Number of investments funds in Russia by type

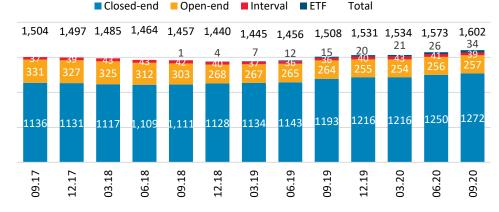
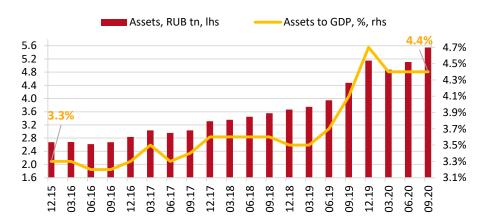
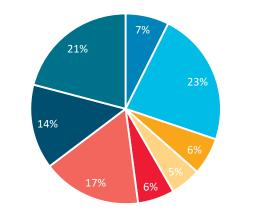


Figure 56: Assets of investments funds in Russia (RUB tn)



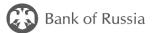
# Figure 58: Breakdown of investment funds' assets by type (as of 30 September 2020)



Cash

- Equities
- Bonds
- Government bonds
- Foreign securities
- Real estate
- Authorized capital
- Other

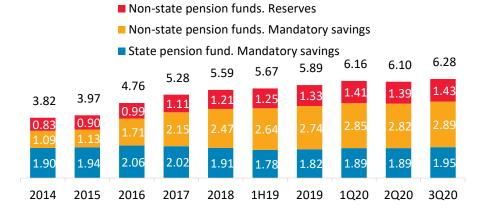
\* As of the end of 2018, Russia - 2019 Source: World Bank, IMF, Bank of Russia, Moscow Exchange



# NON-STATE PENSION FUNDS

## Local institutional investor base: the potential of non-state pension funds

#### Figure 59: Pension assets in Russia (RUB tn)



# Figure 60: Pension system asset allocation (as of September 30, 2020, %)



Cash Equities Corporate bonds Government bonds Other

The Bank of Russia became a regulator of the pension system in 2013. Since then a number of changes has been adopted to strengthen the non-state pension system:

- ✓ 'one-year non-loss' rule was extended to 'five-year non-loss' rule
- ✓ stress-testing mechanism introduced
- ✓ customers are now encouraged to stay with the same fund for not less than 5 years
- ✓ since 2014 the Deposit Insurance Agency (DIA) guarantees the nominal value of mandatory savings
- ✓ non-state pension funds are to bear fiduciary responsibility (since March 18, 2018)
- ✓ non-state pension funds are to disclose their investment portfolios
- ✓ corporatization of non-governmental pension funds (NPFs) completed
- ✓ work is in progress to improve financial stability of private pension funds (development of legislation, introducing mandatory state guarantee system for voluntary pension plans and mechanisms of private pension funds financial recovery under the Bank of Russia management)

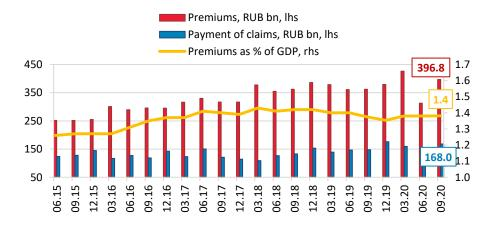
49



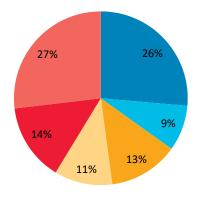
# **INSURANCE**

## Local institutional investor base: the potential of insurance market

Figure 61: Premium volume is gradually growing



# Figure 63: Premium structure in 3Q20 shows high level of market diversification

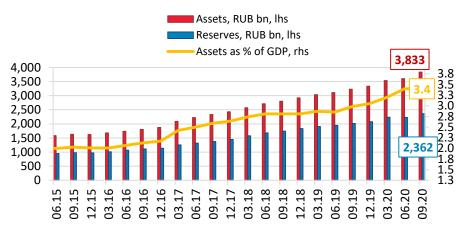


#### Life insurance

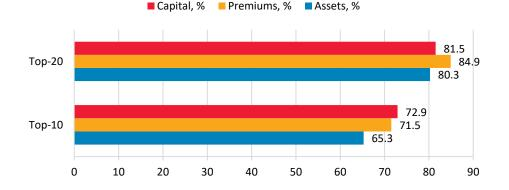
- Corporate property insurance
- Private medical insurance
- Motor car insurance
- Compulsory motor TPL insurance

Other





# Figure 64: In 3Q20 market remained highly competitive with the Herfindahl-Hirschman Index equal to 757.5





# NATIONAL PAYMENT CARDS SYSTEM

Setting the standards for the payment industry to provide convenient and stable services



Coperator of Mir Card Payment System is National Card Payment System Joint Stock Company, 100% of its shares are held by the Bank of Russia



National Card Payment System was created on 23 July 2014

As of 1 October 2020 more than **88.8 mln** "Mir" payment cards were issued in Russia



- ✓ Mobile payments and contactless service Mir Pay are developing
- Support of mobile payment service Samsung Pay
- Non-financial services are available on the basis of "Mir" payment cards



 Payment system "Mir" developing a loyalty program which allows card holders to receive cashback (more than 15 mln "Mir" payment cards have already been connected)



- ✓ Co-badging projects with international payment systems: Maestro, JCB, AmEx and UnionPay
- "Mir" payment cards are accepted in **12 countries**, including the Republic of Armenia, Kyrgyz Republic, the Republic of Kazakhstan, the Republic of Belarus, Vietnam, Turkey, Cyprus



# PAYMENT INFRASTRUCTURE (1/3)

## Bank of Russia Payment System

- Money transfer services are provided to:
  - ✓ all credit institutions (financial market infrastructure included)
  - Russia's Federal Treasury and its agencies
  - ✓ other Bank of Russia clients
- Average daily figures (for 2020): **7.2 mln payments, Rub 7.4 tn**
- 71 83% of funds are transferred via the real-time service
- New **liquidity management tools**, future value date settlement functionality, cash-pooling services for Federal Treasury and multibranch banks introduced
- Transfer timeframe is adapted to Russia's **11 time zones** system operates from 1 a.m. to 9 p.m., Moscow time.
- The Faster Payments System (FPS), launched on 28 January 2019, enables instant C2C interbank transfers 24/7/365 using mobile phone number and C2B (customer–to-business). C2G (customer-to-government) and G2C (government-to-customer) transactions are currently in the pipeline. Starting April 2020, B2C (broker's and MFIs' operations) have been enabled, July 2020 C2C pull-operations (transfer on recipient's approval). As of December 2020 the FPS is offered by **210** Russian banks, including all systemically important. Average monthly figures for 2020 **29.4 mln transactions, Rub 202.8 bn**.



# PAYMENT INFRASTRUCTURE (2/3)

Supervision and oversight in the national payment system (NPS)

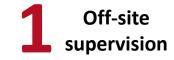
Supervision in the NPS - The Bank of Russia's activity to monitor the compliance of NPS entities with the requirements of the law on the NPS and the regulations of the Bank of Russia in order to ensure stability and development of the NPS.

### Market access:

- payment systems: registration of payment system operators (PSO) and foreign payment system operators
- money transfer operators credit organizations (including electronic money operators): licensing. Number of NPS entities The BoR publishes lists of payment application providers, payment aggregators, foreign payment service providers, information exchange operators.

#### Money transfer operators-416 credit organizations, including The subjects of supervision: electronic money operators 82 functioning of the NPS entity separately; Payment system operators 27

- its relationship with other market participants, disruption of such relationships and systemic risks.
- Set of measures in respect of the supervised subjects is determined taking into account the established supervision mode



Analyze the activities of NPS entities and payment system participants as well as the organization and functioning of payment systems including payment infrastructure



Conduct on-site inspections of NPS entities' compliance with the requirements of the law on the NPS and the regulations of the Bank of Russia



(as of October 2020)

Take actions and enforcement measures with regard to NPS entities in case of violations of the requirements of the law on the NPS



# PAYMENT INFRASTRUCTURE (3/3)

## Supervision and oversight in the national payment system (NPS)

Oversight in the NPS -

The Bank of Russia's activity to encourage **the improvement** of the NPS entities' activities and services and to promote **the development** of objects of oversight in line with the recommendations of the Bank of Russia.



Collection, systematization and analysis of information on the activities of the observed organizations, other NPS entities and related oversight objects

#### Main areas of monitoring

- Defining criteria for the importance of payment systems and credit institutions significant in the payment services market;
- Identifying payment systems that meet the criteria of significance, and credit institutions that meet the criteria of significance in the payment services market;
- Identifying trends and development prospects for the Russian payment market.



Assessment of the activities of the observed organizations (PSO\*) and related objects of oversight in the context of best practices (in particular, the document CPMI-IOSCO "Principles for financial market infrastructures")

\* Operators of systemically and socially important payment systems (as of the beginning of 2020 there are **2** systemically important payment systems and **4** socially important payment systems).



- Bank of Russia issues recommendations to the PSO on the results of assessment.
- The PSO prepares an action plan for implementation of such recommendations.
- Bank of Russia monitors the implementation of recommendations by the PSO

#### A report on the national payment system oversight results is published every two years

#### International cooperation in the field of oversight in the NPS:

- ✓ agreements (memorandums) on cooperation with foreign (national) banks;
- ✓ interaction with international organizations, including the Committee on Payments and Market infrastructures (CPMI), World Bank.



# FINTECH (1)

Russia provides a favorable environment for FinTech development

# Goals of the Bank of Russia as a high-tech regulator

- Facilitate the competition in the financial market
- Enhance accessibility, quality and range of financial services
- Lower risks and costs in the financial market
- Advance the level of **competitiveness** of Russian technologies

## Key areas of development

- 1. Legal regulation of FinTech, including protection of consumer rights and security of personal data
- 2. Development of digital technologies in the financial market and development of digital infrastructure
- 3. Transition to **electronic interaction** between the Bank of Russia, government, market participants and their clients
- 4. "Regulatory Sandbox" for experimentation with innovative financial technologies, products and services
- 5. Cooperation within the Eurasian Economic Union and development of single payment area for member states
- 6. Ensuring technological safety and sustainability in FinTech implementation
- 7. Development of human resources in the financial market



FINTECH (2) Russia provides a favorable environment for FinTech development



Established on 28 December 2016 by the Bank of Russia with participation of the largest financial institutions

## Main goals

- Implementation of new technological solutions for the development of the Russian financial market
- Promotion of digitalization of the Russian economy

## Main FinTech projects of the Bank of Russia and FinTech Assocition

- ☑ Digital identification
- 🗹 Digital profile
- Faster payment system
- ☑ Distributed ledger technology
- 🗹 Open API
- Financial marketplace



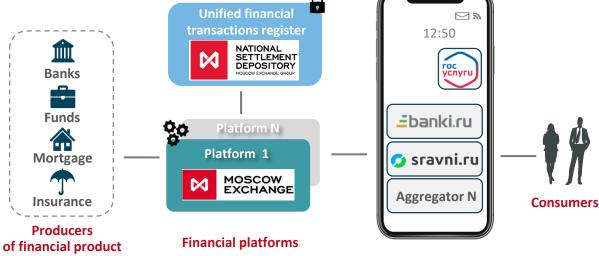
# MARKETPLACE

## Shaping the future of financial services experience in Russia

- New system for online sales of financial products
- Aimed to complement traditional sales channels with websites and smartphone apps which will enable customers to compare multiple financial product offers
- In July 2020 the State Duma adopted the law on financial transactions through a financial platform that enabled launching the Marketplace system



Mortgage



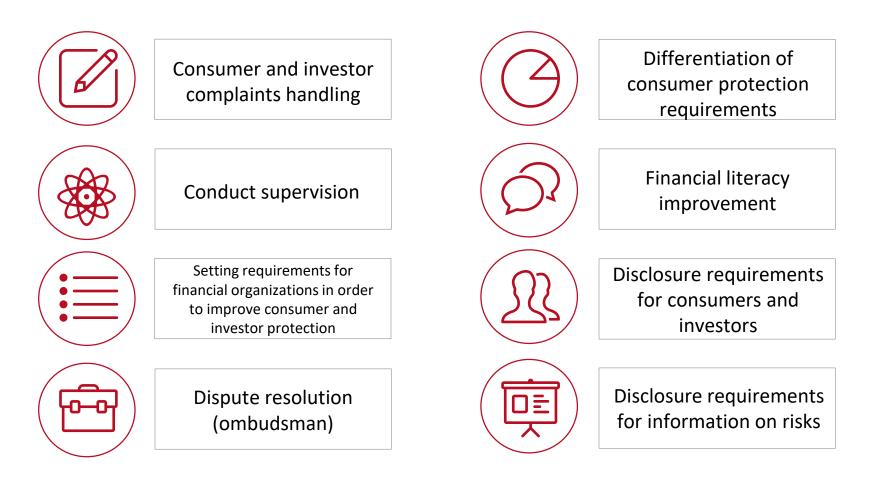
For more details, see http://cbr.ru/eng/fintech/market\_place/



# CONSUMER PROTECTION

Financial consumer and investor protection as one of priorities for further financial market development

# **KEY FINANCIAL CONSUMER PROTECTION WORKSTREAMS**





# **FINANCIAL INCLUSION** Strong international background helps to promote financial inclusion

## G20 GLOBAL PARTNERSHIP FOR FINANCIAL INCLUSION (GPFI)

- Acts as an inclusive platform for G20 countries, non-members and other parties for knowledge and experience sharing, policy advocacy and coordination in promoting financial inclusion
- Russia is an original GPFI member since November 2010
- Endorsed the 'original' FIAP in 2010 and the 'updated' FIAP in 2014, 2017 and 2020
- G20 World Bank OECD conference on empowering consumers of financial products and services was hosted in Moscow in June 2013
- The third annual GPFI Forum was held in St. Petersburg in 2013

#### **Financial Inclusion Promotion by the Bank of Russia**

- Improving financial inclusion for people and SMEs was one of financial market development priorities for 2016-2018, the importance of the issues was further affirmed for the period of 2019-2021
- The Bank of Russia annually publishes financial inclusion indicators and the Report on Financial Inclusion in Russia (with supply-side and demand-side data starting from 2015)
- The technical note on financial inclusion was prepared in the context of a joint WB / IMF FSAP mission in Russia during February-March 2016; the note was published in May 2016
- Early in 2018, the Bank of Russia launched the Financial Inclusion Strategy in Russia for the period of 2018-2020
- Since April 2020, the Bank of Russia has been empowered by law to exercise functions aimed at increasing financial literacy of individuals and SMEs and at ensuring financial inclusion

## ALLIANCE FOR FINANCIAL INCLUSION (AFI)

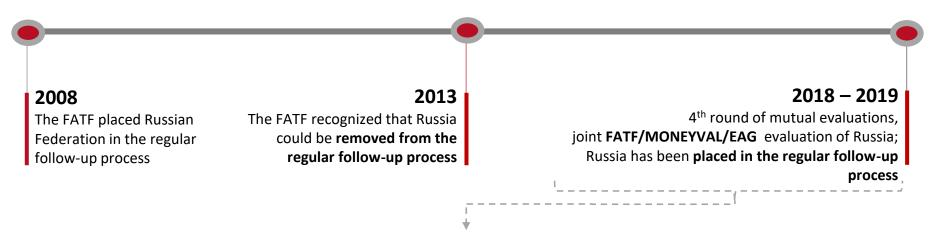
- The global knowledge exchange network empowering policymakers to increase access to quality financial services for the less well-off communities and households
- In February 2014, the Bank of Russia became a member of AFI
- In September 2014, the Bank of Russia joined the Maya Declaration setting up the priorities for AFI members on financial inclusion
- In September 2015, the Bank of Russia joined the Maputo Accord to improve funding accessibility for SMEs
- In November 2015, the Bank of Russia and AFI cohosted the 'Financial inclusion and shadow banking: innovation and proportional regulation for balanced growth' conference
- In June 2016, the Bank of Russia hosted the AFI GSPWG meeting.
- The Bank of Russia hosted the 2018 AFI Global Policy Forum



# AML/CFT

Bank of Russia maintains AML/CFT regulation and supervision of credit institutions and non-credit financial institutions

Russian AML/CFT law is based on International Standards on Combating Money Laundering and the Financing of Terrorism and Proliferation (FATF Recommendations)



#### The findings of the FATF on the Bank of Russia's actions and financial institutions' performance in the AML/CFT area:

- **The Bank of Russia's deep understanding of ML/TF risks** in the supervised sectors
- Improvement of the Bank of Russia's risk assessment methodology and risk-based AML/CFT supervision
- Implementation of an intense bank supervisory programme informed by ML/TF risks
- Substantial improvement of the framework for preventing criminals from owning and controlling financial institutions
- Adequate level of cooperation between the Bank of Russia and other Russian competent authorities in the AML/CFT area
- ✓ Good understanding of ML/TF risks by credit institutions
- Growth of the overall AML/CFT compliance by financial institutions, including due to the Bank of Russia's supervisory measures



# **CYBERSECURITY**

Key initiatives in information security and cybersecurity



Exchanging information on computer attacks



Sharing regulations and best practices



Countering online misconduct in credit and finance



**BRICS Best Practices Compilation as a topic for 2021** 

## Key avenues of cooperation in information security



Collecting, processing and exchanging information on computer attacks in credit and finance



Analyzing the differences among jurisdictions, and sharing available internal practices with regard to how central banks protect themselves and financial institutions



Holding consultations, seminars and conferences on best practices in countering computer attacks in credit and finance



Providing assistance in returning funds stolen through fraud



Developing a compilation of the BRICS countries' Best Practices in information security



# INVESTOR CONTACTS AND REGULAR MEETINGS SCHEDULE FOR 2021\*\*

February 5-12	Quiet period	July 16-23	Quiet period
February 12	Board of Directors pivotal meeting on monetary policy. Publication of an updated medium-term forecast.	July 23	Board of Directors pivotal meeting on monetary policy. Publication of an updated medium-term forecast.
February 17, 17: (Moscow time)	00 Conference call with institutional investors	July 28, 17:00 (Moscow time)	Conference call with institutional investors
March 12-19	Quiet period	September 3-10	Quiet period
March 19	Board of Directors meeting on monetary policy	September 10	Board of Directors meeting on monetary policy
April 9-11*	Ad-hoc meetings with investors on the sidelines of the IMF/WB meetings	October 15-17*	Ad-hoc meetings with investors on the sidelines of the IMF/WB meetings
April 16-23	Quiet period	October 15-22	Quiet period
April 23	Board of Directors pivotal meeting on monetary policy. Publication of an updated medium-term forecast.	October 22	Board of Directors pivotal meeting on monetary policy. Publication of an updated medium-term forecast.
April 28, 17:00 (Moscow time)	Conference call with institutional investors	October 27, 17:00 (Moscow time)	Conference call with institutional investors
June 4-11	Quiet period	December 10-17	Quiet period
June 11	Board of Directors meeting on monetary policy	December 17	Board of Directors meeting on monetary policy
			ternational Cooperation Department Tel.: +7 (495) 771-90-68 Imail: <u>investormeetings@mail.cbr.ru</u>

Web-site: <u>cbr.ru/eng/about\_br/irp/</u>

\* tbc.

\*\* Additional ad-hoc conference calls for institutional investors may be held in the periods between the Bank of Russia Board of Directors pivotal meetings.